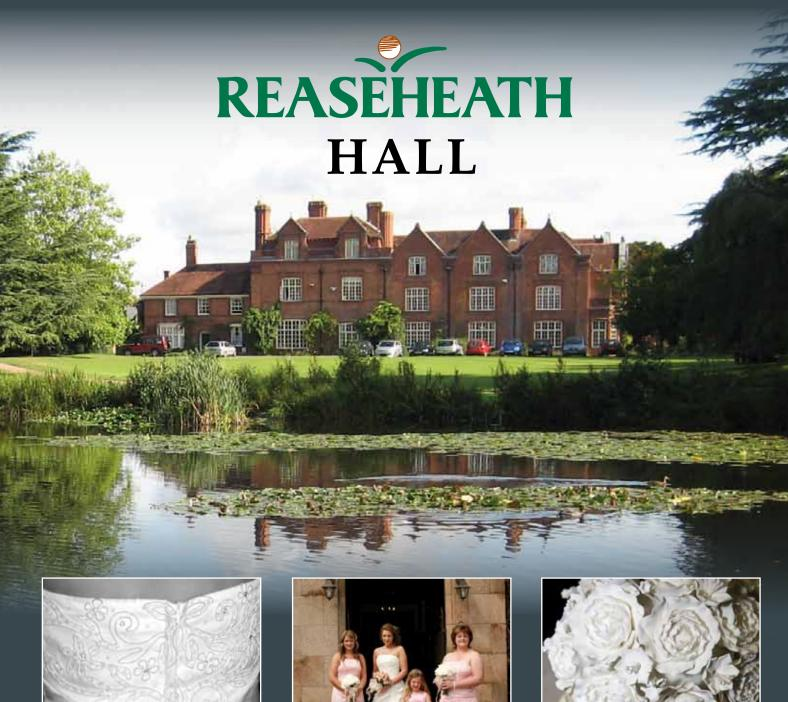

Weddings \overline{at}










Thank you for considering Reaseheath Hall as the venue for your forthcoming wedding day.

Reaseheath Hall was built in the eighteenth century and belonged to the Cotton-Jodrell family. It is set in 12½ acres of tranquil landscaped parkland, within walking distance of the historic town of Nantwich and St Mary's church.

At the heart of our grounds is an ornamental lake which is a magical setting for your photographs.

Each wedding is unique and you can rest assured that our staff will do their utmost to ensure the perfect day for you. Our staff will remain discreet yet professional throughout the planning stages.

You will have the dedicated services of a manager who will be on hand to take care of every detail of the day.



Your Civil Ceremony

The Ceremony would be held in our Main Hall an 18th century, wood panelled hall which is dominated by a magnificent stained glass window and elegant fireplace.

It also features a grand staircase which will enable any bride to make the perfect entrance.

We can accommodate up to 80 guests for a ceremony.

Our license enables us to offer the following ceremonies:

Civil Marriages

Civil Partnerships

Naming Ceremonies

Renewal of Vows



Your Drinks Reception





Once the ceremony is over, we can offer a selection of drinks and our chef's own home made canapés to enjoy whilst the wedding party are having photographs taken.

Our beautiful grounds offer a host of photographic opportunities not only for group photos but also for those more intimate shots.

We are delighted to be able to offer, free of charge, the use of a music system to play the music of your choice, before, during and after the ceremony (Please note that we are not permitted to play religious music).

Your Wedding Breakfast


We can accommodate up to 50 for a wedding breakfast and offer a series of menus to suit every budget, using only the finest and freshest locally sourced produce.

We discuss your requirements in detail prior to your wedding day so that every element is considered.

We offer the following with our compliments:

- Quality table linen
- Use of the cake stand and knife
- Napkins to match your colour scheme
- Exclusive menus created by our Head Chef
- Car parking for all wedding guests

We have a selection of wines available to accompany your choice of menu







Your Evening Reception

Now the party can start!

You can dance the night away with all your family and friends in our Jim Humphries bar or subject to permission you can hire a marquee for the front lawn.

We can offer a finger buffet for up to 200 guests as you celebrate what will have been an unforgettable day.





Wedding Flowers

Let Reaseheath's commercial Floristry department take care of your wedding flowers, from contemporary modern bridal bouquets to spectacular floral arrangements; we can design a package to suit your wedding needs.







Bridal Shower Bouquets

Bridesmaid Bouquets in a holder

Bridal Hand-tied bouquets

Buttonholes
Corsages
Wrist Corsage
Handbag Spray

Hair Combs
Circlet Head-dresses

Posy Table Arrangements

Large Table Arrangements

Top Table Arrangements

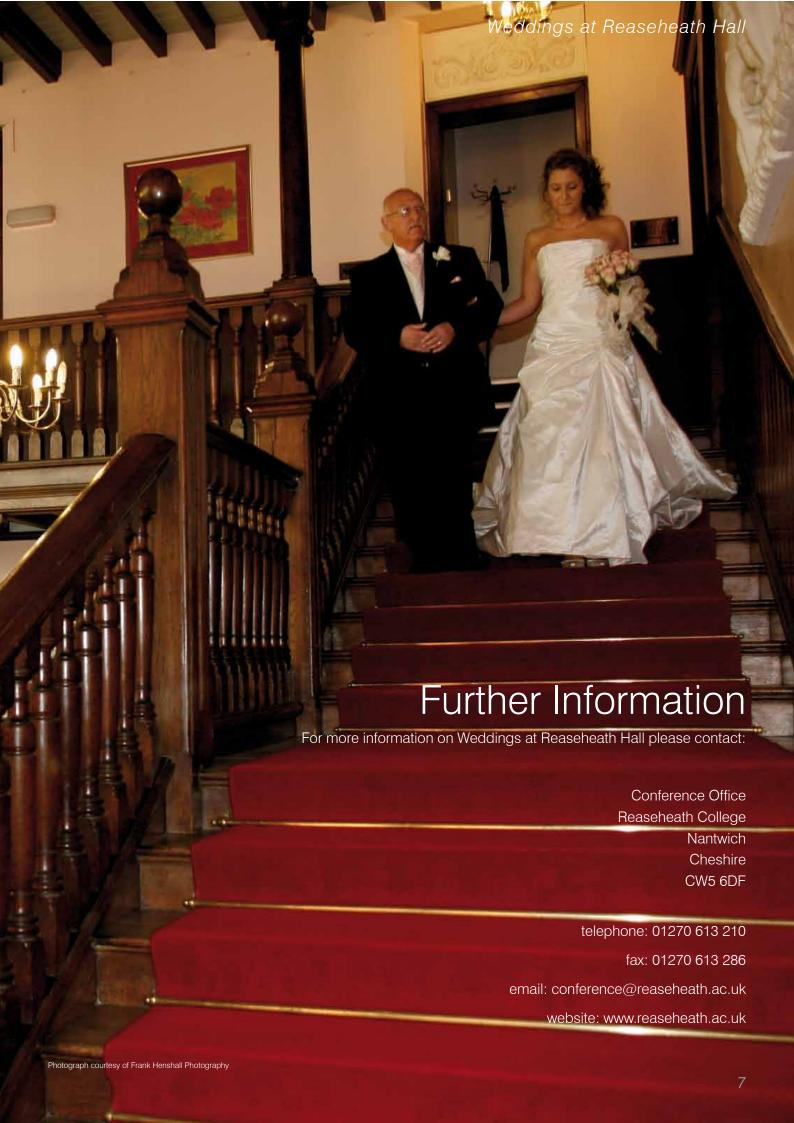
Cake Decorations

Garlands

Pedestal Arrangements

For more information or to book a consultation please contact Sarah Parker on 01270 613 213
Email: sarahp@reaseheath.ac.uk

A £50.00 booking fee is required for confirmation, please note this is non refundable in the event of a cancellation.



Weddings at Reaseheath Hall



How to find Reaseheath

From the North, South and East

- Use M6 to Junction 16, then A500/ A51 towards Nantwich/Chester
- Follow the A500/A51, signposted Chester, for approximately 10 miles (you may notice that this is, in part, a new road)
- After approximately 8 miles you will by-pass Nantwich
- Do not turn towards Nantwich.
 Continue on the A500/A51
 signposted Chester
- At roundabout take the second exit (A51) towards Chester
- The entrance to the College is on the right hand side after the pedestrian crossing

From North Wales and Chester

- Use A51 towards Nantwich
- Follow A51 turning left at traffic lights on outskirts of Nantwich (still A51 and signposted Crewe/Congleton/ Stoke/M6)
- Continue for approximately 1 mile
- The entrance to the College is on the left hand side just before the roundabout

From South Wales and Shrewsbury via Whitchurch

- Use A530 from Whitchurch for 8 miles to Nantwich
- Bear right on passing Nantwich Lake on left
- At T junction turn left, continue over level crossing and take first exit at roundabout
- Continue over pedestrian crossing then at next traffic lights turn right (passing through town centre)
- At traffic lights at crossroads turn left
- Pass straight through next set of traffic lights
- At roundabout take the first exit and the entrance to the College is on the right hand side after the pedestrian crossing

